Fundamentals and Applications of Slow Light in Room Temperature Solids Robert W. Boyd





ራበርት ቦይድ

Institute of Optics and Department of Physics and Astronomy University of Rochester

with Mathew S. Bigelow, Nick Lepeshkin, Aaron Schweinsberg, and Petros Zerom

Presented at the 20th General Conference, European Physical Society, Prague, Czech Republic, July 19-23, 2004.

Interest in Slow Light

- Intrigue: Can (group) refractive index really be 10^6 ?
- Fundamentals of optical physics
- Optical delay lines, optical storage, optical memories
- Implications for quantum information
- And what about fast light (v > c or negative)?

Boyd and Gauthier, "Slow and Fast Light," in Progress in Optics, 43, 2002.

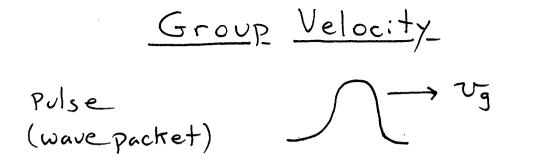
Approaches to Slow Light Propagation

• Use of quantum coherence (to modify the spectral dependence of the atomic response)

e.g., electromagnetically induced transparency

• Use of artificial materials (to modify the optical properties at the macroscopic level)

e.g., photonic crystals (strong spectral variation of refractive index occurs near edge of photonic bandgap)

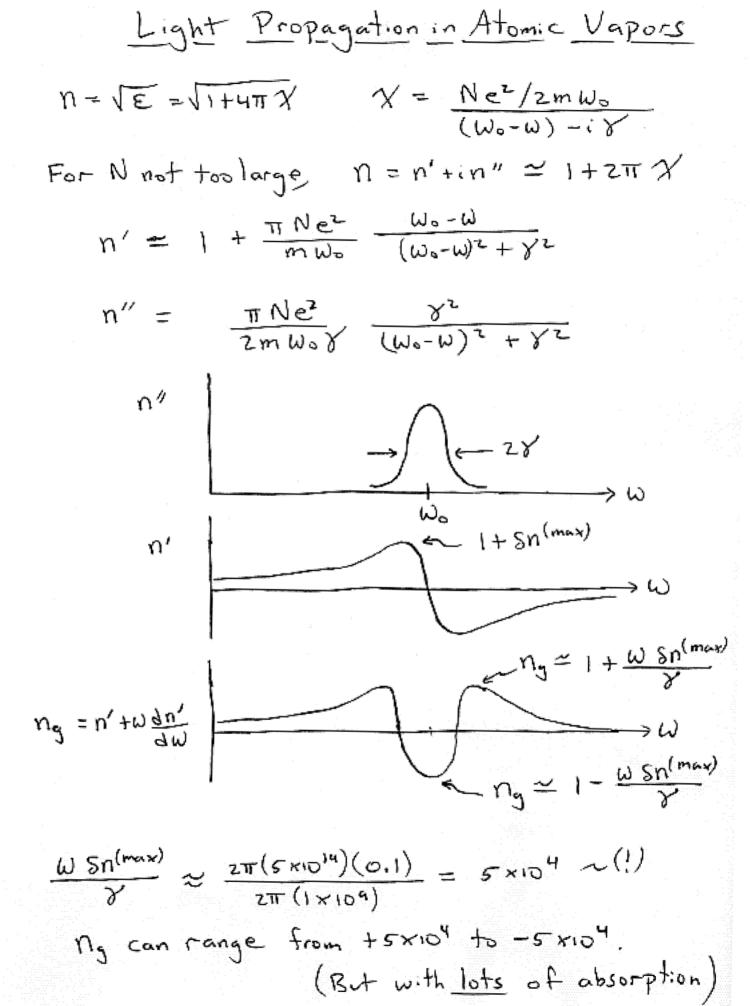


Group velocity given by $V_{\overline{3}} = \frac{dW}{dR}$ For $k = \frac{n\omega}{c}$ $\frac{dk}{d\omega} = \frac{1}{c} \left(n + \omega \frac{dn}{d\omega} \right)$

Thus

 $V_{g} = \frac{c}{n + \omega \frac{dn}{d\omega}} = \frac{c}{n_{g}}$

Thus $n_g \neq n$ in a dispersive medium!



How to Produce Slow Light ? Group index can be as large as $n_g \sim 1 + \frac{W Sn(max)}{\chi}$ Use nonlinear optics to (1) decrease line width Y (produce sub-Doppler linewidth) (2) decrease absorption (so transmitted pulse is detectable)

Slow Light in Atomic Vapors

Slow light propagation in atomic vapors, facilitated by quantum coherence effects (EIT, CPT), has been successfully observed by

Hau and Harris Welch and Scully Budker

and others

Light speed reduction to 17 metres per second in an ultracold atomic gas

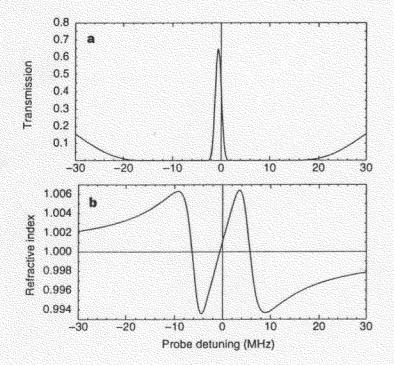
Lene Vestergaard Hau⁺†, S. E. Harris[‡], Zachary Dutton⁺† & Cyrus H. Behroozi^{*}§

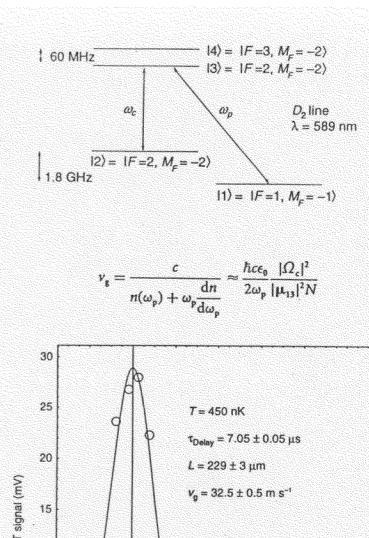
* Rowland Institute for Science, 100 Edwin H. Land Boulevard, Cambridge, Massachusetts 02142, USA

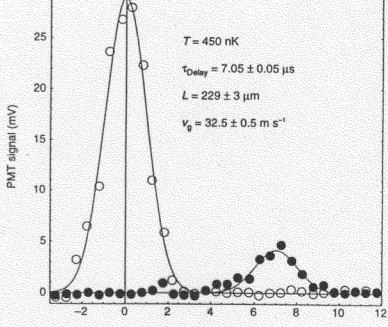
† Department of Physics, § Division of Engineering and Applied Sciences, Harvard University, Cambridge, Massachusetts 02138, USA

Nature, 397, 594, (1999).

‡ Edward L. Ginzton Laboratory, Stanford University, Stanford, California 94305, USA







Time (µs)

Challenge/Goal

Slow light in room-temperature solid-state material.

- Slow light in room temperature ruby (facilitated by a novel quantum coherence effect)
- Slow light in a structured waveguide

Slow Light in Ruby

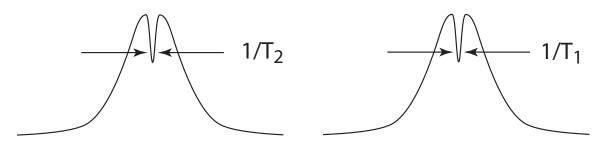
Need a large $dn/d\omega$. (How?)

Kramers-Kronig relations: Want a very narrow absorption line.

Well-known (to the few people how know it well) how to do so:

Make use of "spectral holes" due to population oscillations.

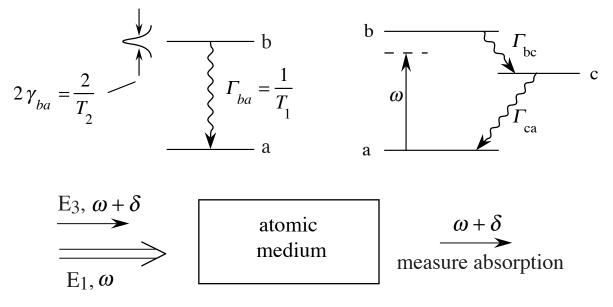
Hole-burning in a homogeneously broadened line; requires $T_2 \ll T_1$.



inhomogeneously broadened medium homogeneously broadened medium (or inhomogeneously broadened)

PRL 90,113903(2003); see also news story in Nature.

Spectral Holes Due to Population Oscillations



Population inversion:

$$(\rho_{bb} - \rho_{aa}) = w$$
 $w(t) \approx w^{(0)} + w^{(-\delta)}e^{i\delta t} + w^{(\delta)}e^{-i\delta t}$
population oscillation terms important only for $\delta \leq 1/T_1$

Probe-beam response:

$$\rho_{ba}(\omega+\delta) = \frac{\mu_{ba}}{\hbar} \frac{1}{\omega - \omega_{ba} + i/T_2} \left[E_3 w^{(0)} + E_1 w^{(\delta)} \right]$$

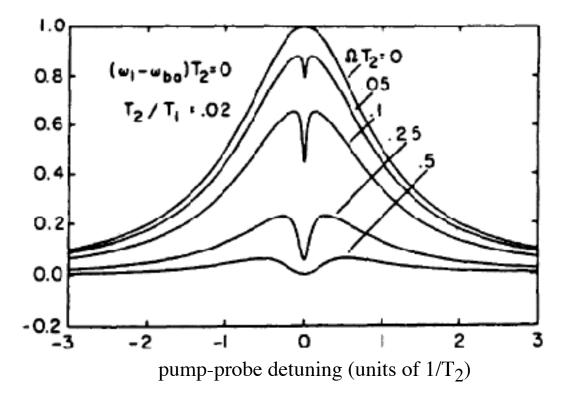
Probe-beam absorption:

$$\alpha(\omega + \delta) = \alpha_0 \left[w^{(0)} - \frac{\Omega^2 T_2}{T_1} \frac{1}{\delta^2 + \beta^2} \right]$$

linewidth $\beta = (1 / T_1) (1 + \Omega^2 T_1 T_2)$

Spectral Holes in Homogeneously Broadened Materials

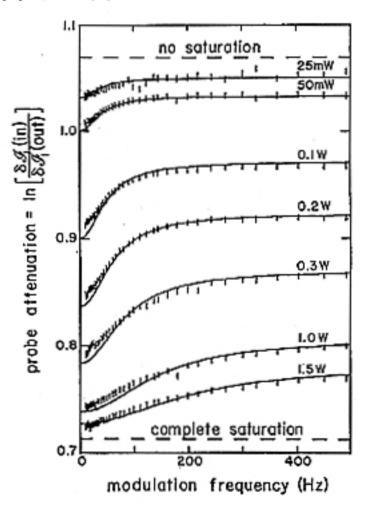
Occurs only in collisionally broadened media ($T_2 \ll T_1$)



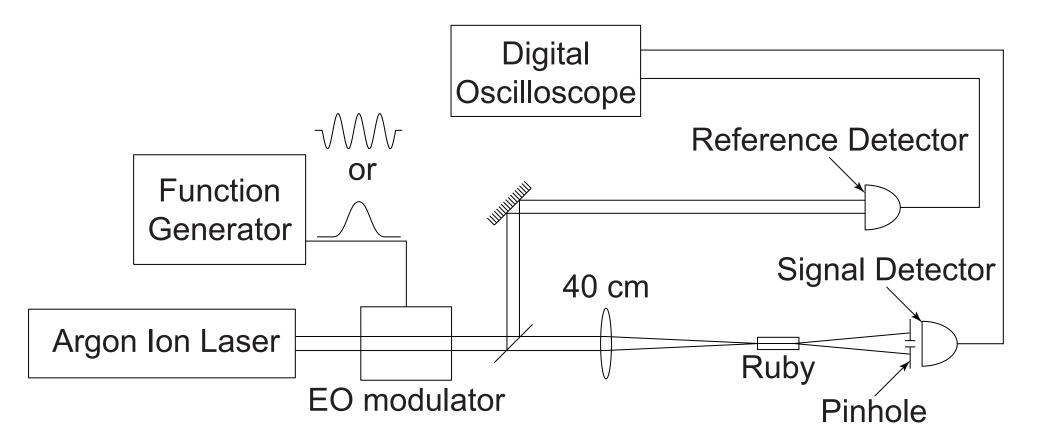
Boyd, Raymer, Narum and Harter, Phys. Rev. A24, 411, 1981.

OBSERVATION OF A SPECTRAL HOLE DUE TO POPULATION OSCILLATIONS IN A HOMOGENEOUSLY BROADENED OPTICAL ABSORPTION LINE

Lloyd W. HILLMAN, Robert W. BOYD, Jerzy KRASINSKI and C.R. STROUD, Jr. The Institute of Optics, University of Rachester, Rochester, NY 14627, USA

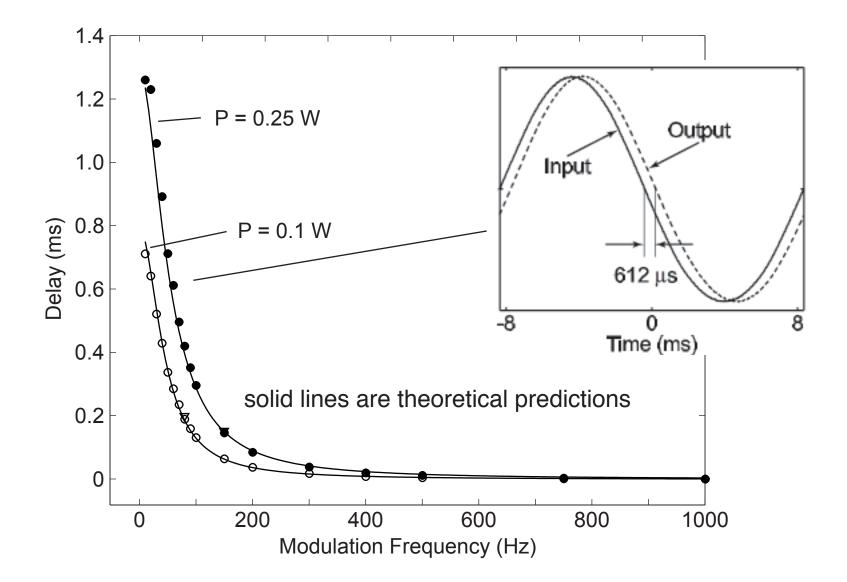


Slow Light Experimental Setup



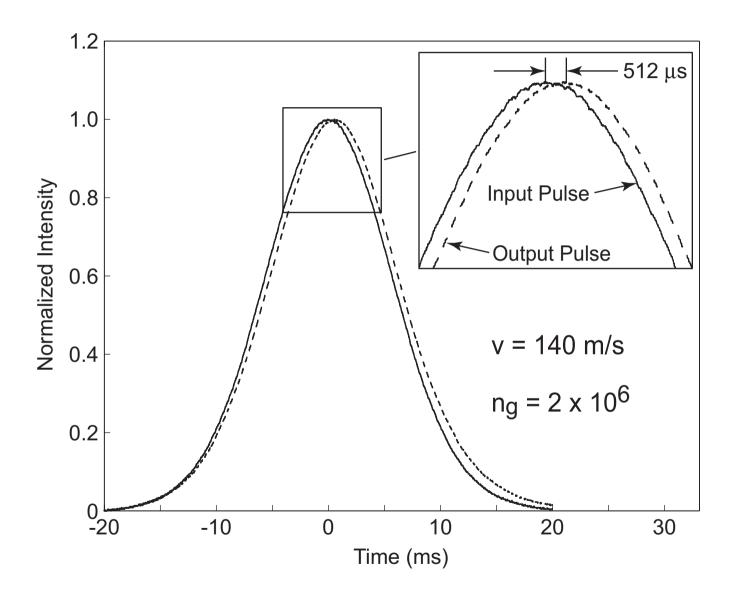
7.25-cm-long ruby laser rod (pink ruby)

Measurement of Delay Time for Harmonic Modulation




For 1.2 ms delay, v = 60 m/s and $n_g = 5 \times 10^6$

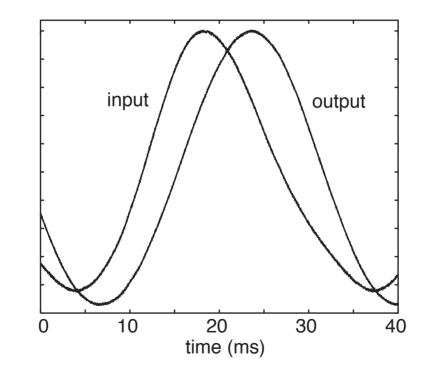
Gaussian Pulse Propagation Through Ruby



No pulse distortion!

Matt Bigelow and Nick Lepeshkin in the Lab



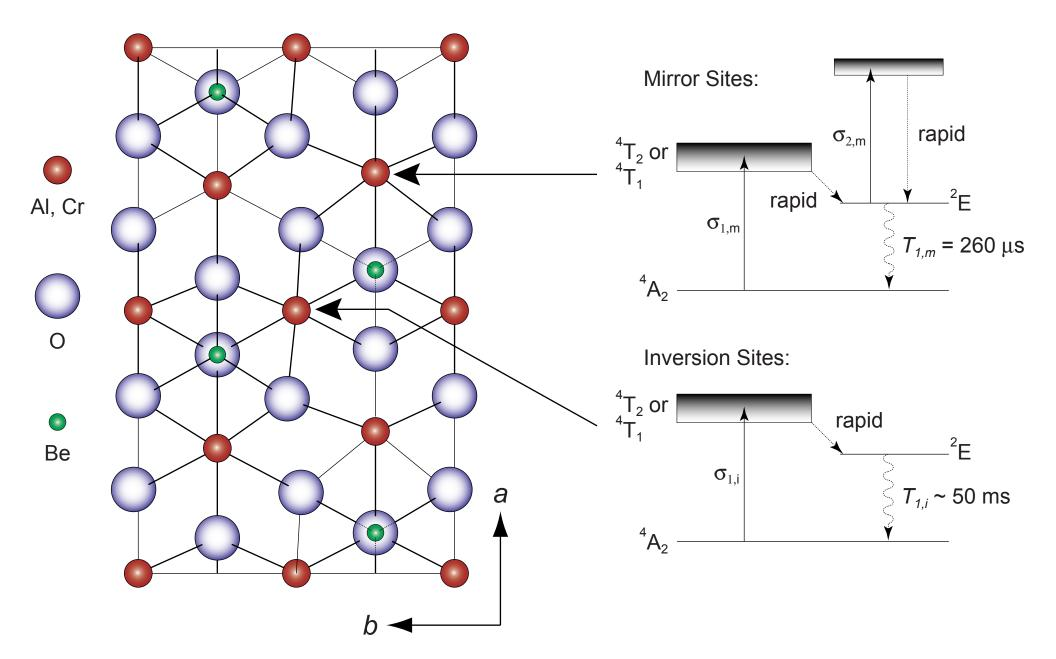


60 degree delay = 1/6 of a period

Advantages of Coherent Population Oscillations for Slow Light

- Works in solids
- Works at room temperature
- **Insensitive of dephasing processes**
- Laser need not be frequency stabilized
- Works with single beam (self-delayed)
- **Delay can be controlled through input intensity**

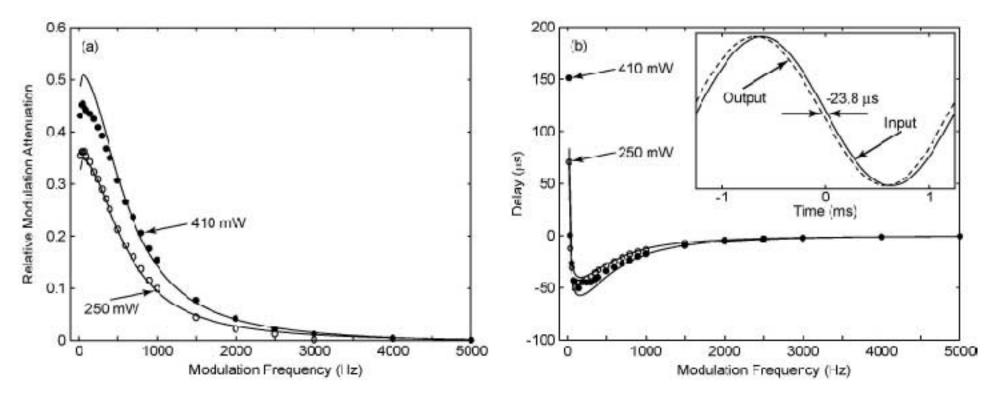
Alexandrite Displays both Saturable and Inverse-Saturable Absorption



Inverse-Saturable Absorption Produces Superluminal Propagation in Alexandrite

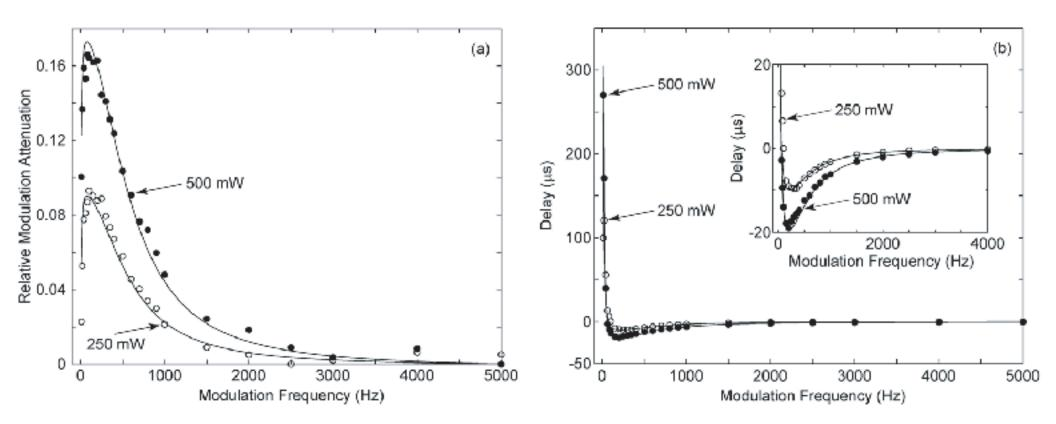
At 476 nm, alexandrite is an inverse saturable absorber

Negative time delay of 50 µs correponds to a velocity of -800 m/s



M. Bigelow, N. Lepeshkin, and RWB, Science, 2003

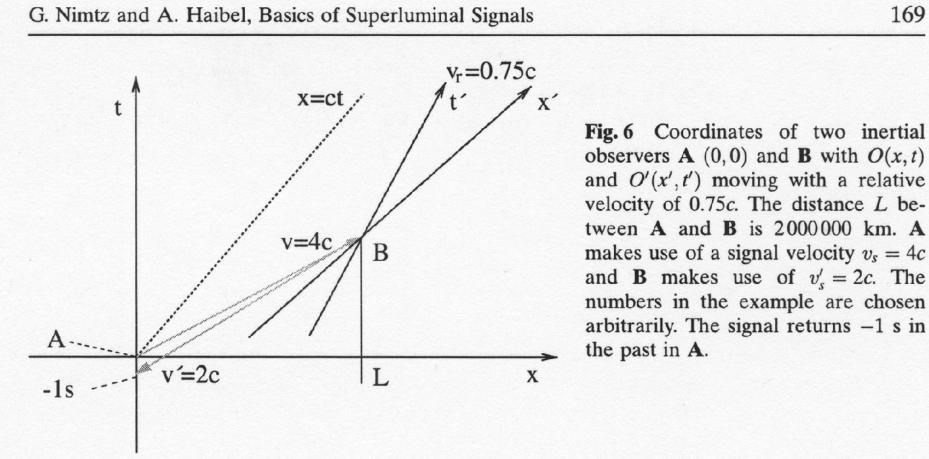
Probe Absorption and Delay at 488 nm



Hole at low frequencies, anti-hole at larger frequencies leads to slow light for long pulses and fast light for shorter pulses.

Science 301, 200 (2003).

Causality and Superluminality



Ann. Phys. (Leipzig) 11, 2002.

Information Velocity?

What is the velocity at which information is transmitted?

• What is a signal?

Brillouin: A <u>signal</u> is a short isolated succession of wavelets, with the system at rest before the signal arrived and also after it has passed. L. Brillouin (1960), p. 7. Finite Duration = Infinite Spectrum!

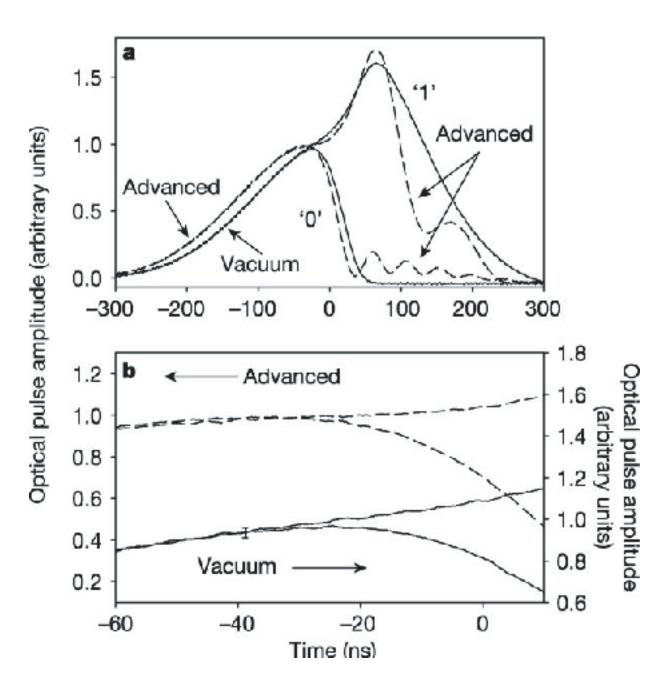
• What is information (or signal) velocity? Brillouin:

Normal Dispersion: $v_s = v_g$

Anomalous Dispersion: $v_s \le c$

Sommerfeld: It can be proven that the signal velocity is exactly equal to c if we assume the observer to be equipped with a detector of infinite sensitivity, and this is true for normal or anomalous dispersion, for isotropic or anisotropic medium, that may or may not contain conduction electrons.

Information Velocity in a Fast Light Medium



M.D. Stenner, D.J. Gauthier, and M.I. Neifeld, Nature,425 695 (2003).

Pulses are not distinguishable "early."

 $V_j \leq C$

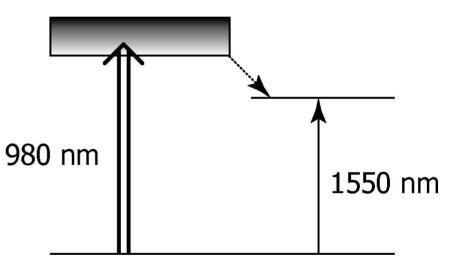
Slow and Fast Light --What Next?

Longer fractional delay (saturate deeper; propagate farther)

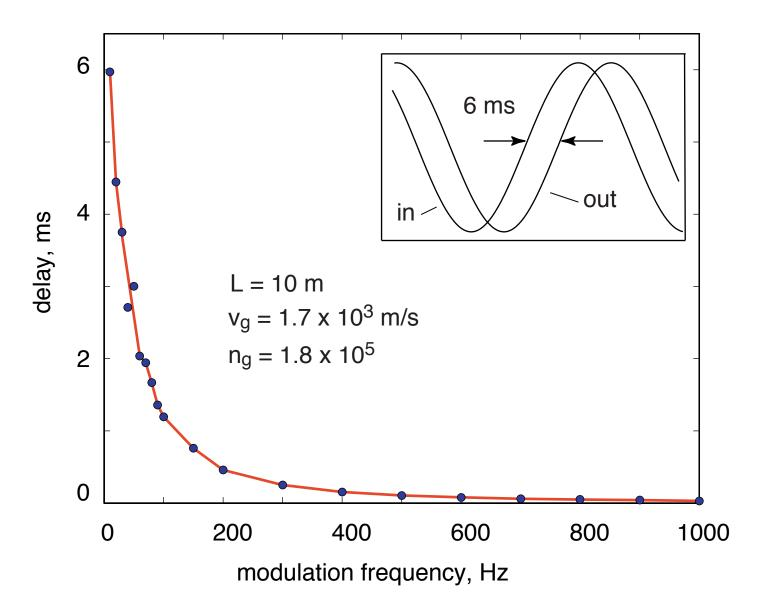
Find material with faster response (technique works with shorter pulses) Slow and Fast Light in a Er-doped Fiber Amplifier



- Signal at 1550 nm.
- Separate Pump and Probe Lasers.
- Longer Interaction Lengths.

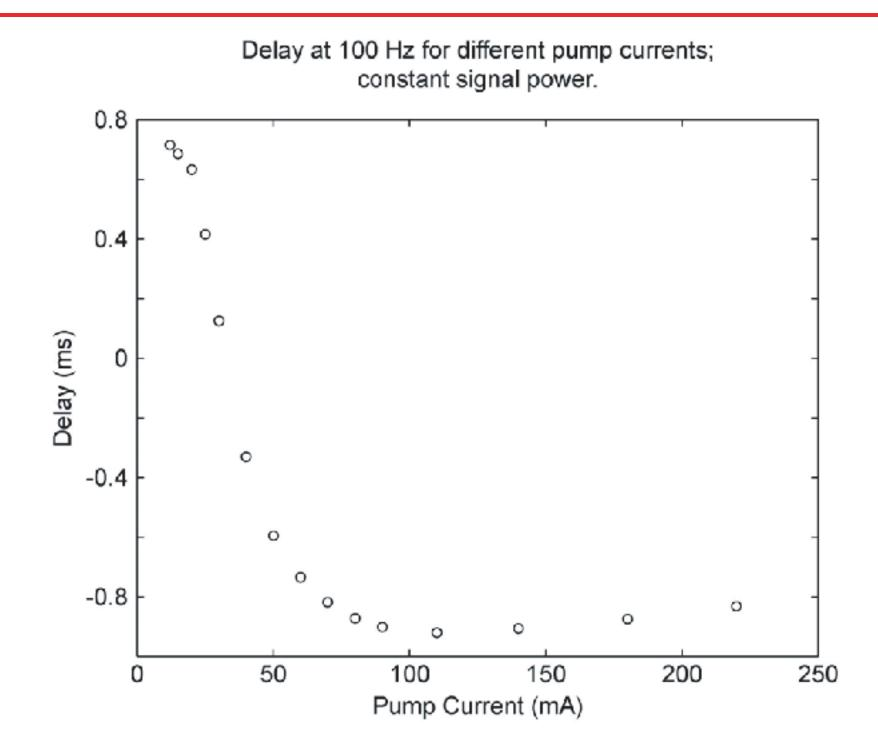


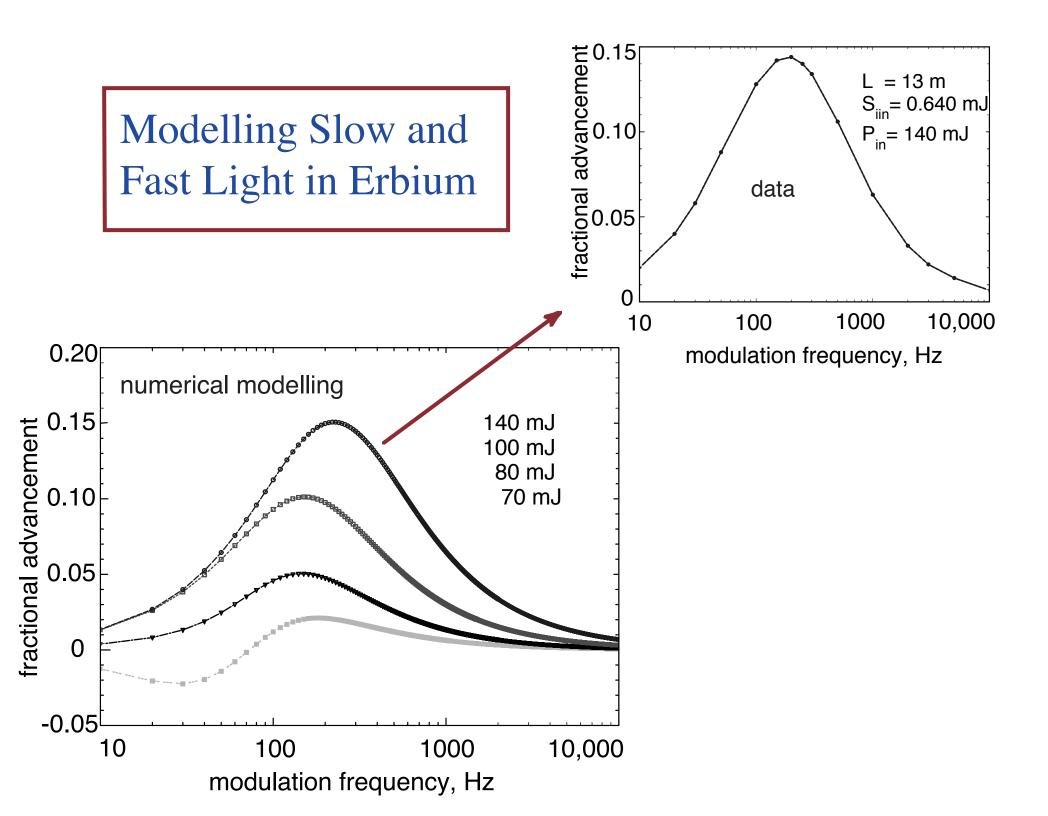
Slow Light in an Erbium-Doped Fiber Amplifier



with S. Jarabo, University of Zaragoza

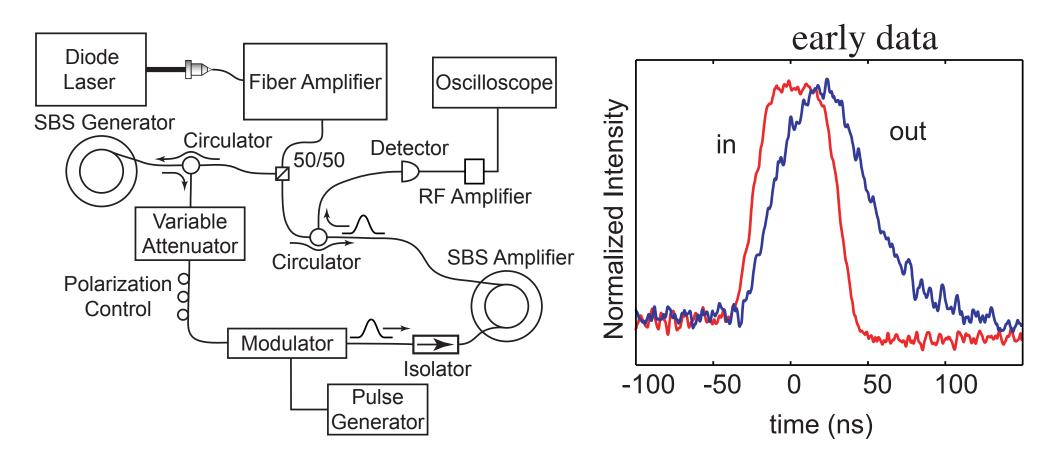
Pump Power Dependence of Time Delay





Slow-Light via Stimulated Brillouin Scattering

- Rapid spectral variation of the refractive response associated with SBS gain leads to slow light propagation
- Supports bandwidth of 100 MHz, group index of about 100
- Even faster modulation for SRS
- Joint project with Gaeta and Gauthier




Implications of "Slow" Light

- Controllable optical delay lines

 (a) Large total delay versus large fractional delay
 (b) True time delay for synthetic aperture radar
 (c) Buffers for optical processors and routers
- 2. New interactions enabled by slow light (e.g., SBS)
- 3. New possibilities with other materials
 - (a) Semiconductor (bulk and heterostructures)
 - (b) Laser dyes (gain, Q-switch, mode-lock)
 - (c) rare-earth doped solids, especially EDFA's
- 4. How weak a signal can be used with these method?
- 5. Relation between slowness and enhanced nonlinearity

Special Thanks to my Students and Research Associates



Thank you for your attention.